



TABLE OF Contents

4
6
10
12
16
20
24
28
32

BASES + MOUNTS

TABLE OF CONTENTS

FURNITURE42Wooden Beach Chair44Country Club Sling46Country Club Strap48Fiberglass Top Table50Beach Cabana52Pool Cabana54

SWATCHES		56
SWAICHES	•••••••••••••••••••••••••••••••••••••••	20

TABLE OF CONTENTS

UMBRELLAS







FINISHES: Black | White | Bronze | Silver | Wood Grain

FIBERGLASS PULLEY LIFT

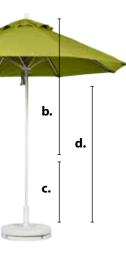
Manufactured using the best materials and fabrics the industry has to offer. Its commercial grade design consists of fiberglass ribs with a half-inch thickness, allowing the frame to bend and flex easily in windy conditions. The fiberglass market umbrella has a durable aluminum center pole with resin and stainless steel parts, and a heavy gauge pulley system for worry-free opening and closing. Available in five sizes and five frame finishes, it is sure to exceed your expectations.

FIBERGLASS MARKET PULLEY

8

ITEM SHOWN: 7.5'-OCT BASE: 23-WH **COLOR:** Pistachio

а.



DIMENSIONS OF OPEN UMBRELLA	Octagon	Octagon	Octagon	Square	Square
Width Of Canopy	7.5′	9′	11′	6.5′	7.5′
a. Overall Height	90″	94″	108″	94″	108″
b. Center Pole Length (No Bottom Pole)	58″	63″	77″	63″	77″
c. Bottom Pole Length	37″	37″	37″	37″	37″
d. Canopy to Ground Clearance	69″	75″	82″	74″	81″
				9' Diagonal	11'Diagonal

KEY FEATURES:

- **DETAILS:**
- 9oz. Marine Grade Acrylic Fabric
- Commercial Grade Pulley & Pin System
- 1/8"Thick Aluminum Ribs/Center Post
- 1.5" Diameter Center Post

- Reinforced Pockets (4 Layers Of Fabric)
- Modular Construction
- All Aluminum Construction & Stainless Steel Parts



FIBERGLASS MARKET PULLEY



AUTO-TILT FIBERGLASS CRANK

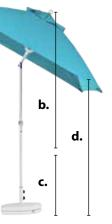
The commercial grade crank auto tilt market umbrella is the only crank/tilt combination in the industry manufactured for commercial use. Available in five sizes, five frame finishes, and with a sixty degree tilt rotation; this umbrella is sure to satisfy any and all needs for shade. It is manufactured using the most resilient materials and is designed to give you the opportunity to bring commercial durability home to your outdoor living space.

AUTO-TILT FIBERGLASS CRANK

ITEM SHOWN: 6.5'-SQ BASE: 23-WH **COLOR**: Turquoise

a.

FINISHES: Black | White | Bronze | Silver | Wood Grain



DIMENSIONS OF OPEN UMBRELLA	Octagon	Octagon	Octagon	Square	Square
Width Of Canopy	7.5′	9'	11′	6.5′	7.5′
a. Overall Height	97″	105″	117″	105″	117″
b. Center Pole Length (No Bottom Pole)	66"	74″	86″	74″	86″
c. Bottom Pole Length	31″	31″	31″	31″	31″
d. Canopy to Ground Clearance	82″	87″	99″	87″	99″
				9' Diagonal	11' Diagonal

KEY FEATURES:

- 9oz. Marine Grade Acrylic Fabric
- Heavy Gauge 1/2" Diameter Fiberglass Ribs
- 1/8"Thick Center Post
- 1.5" Diameter Center Post

DETAILS:

- Reinforced Pockets (4 Layers Of Fabric)
- Commercial Grade Auto Tilt
- Stainless Steel Commercial Grade Crank



AUTO-TILT FIBERGLASS CRANK





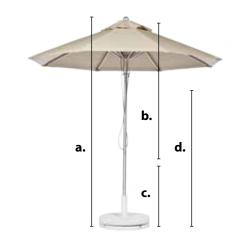
FINISHES: Silver Mist

VBKE1 PULLEY LIFT

The commercial aluminum market umbrella is robust, elegant, and sure to satisfy your need for shade in any commercial or residential setting. Available in 5 sizes, this series is ideal for any size patio. The heavy gauge pulley system allows for easy opening and closing. Its durable aluminum frame and silver mist finish add just the right touch to give your outdoor space the enhanced appearance found at luxury resorts, hotels, and restaurants.

ALUMINUM MARKET PULLEY LIFT

ITEM SHOWN: 7.5'-OCT BASE: 23-WH **COLOR:** Linen



14

DIMENSIONS OF OPEN UMBRELLA	Octagon	Octagon	Octagon	Square	Square
Width Of Canopy	7.5′	9′	11′	6.5′	7.5′
a. Overall Height	96″	101″	108″	101″	108″
b. Center Pole Length (No Bottom Pole)	65″	71″	75″	69″	73″
c. Bottom Pole Length	37″	37″	37″	37″	37″
d. Canopy to Ground Clearance	69"	75″	82″	74″	81″
				9' Diagonal	11' Diagonal

KEY FEATURES:

DETAILS:

- 9 oz. Marine Grade Acrylic Fabric
- Commercial Grade Pulley & Pin System
- 1/8"Thick Aluminum Ribs/Center Post
- 1.5" Diameter Center Post

- Reinforced Pockets (4 Layers Of Fabric)
- Modular Construction
- All Aluminum Construction & Stainless Steel Parts



ALUMINUM MARKET PULLEY LIFT





FINISHES: Silver Mist

PRFI ARKFT PULLEY LIFT

The premium commercial aluminum market umbrella is robust, elegant, and sure to satisfy your need for shade in any commercial setting. Available in 5 sizes, this series is ideal for any size patio. The heavy gauge pulley system allows for easy opening and closing. Its durable aluminum frame and silver mist finish add just the right touch to give your outdoor space the enhanced appearance found at luxury resorts, hotels, and restaurants.

PREMIUM MARKET PULLEY LIFT







DIMENSIONS OF OPEN UMBRELLA	Square	Octagon
Width Of Canopy	10' x 10'	13′
a. Overall Height	105″	105″
b. Canopy to Ground Clearance	82″	80″
	13.5' Diagonal	

KEY FEATURES:

- 9 oz. Marine Grade Acrylic Fabric
- Marine Grade Corrosion Resistant Aluminum Frame
- Lightweight & Durable

DETAILS:

- Easy Glide Double Pulley System
- 2" Diameter Center Post
- Stainless Steel Hardware



PREMIUM MARKET PULLEY LIFT

PATIO UMBRELLA CRANK LIFT

A





FINISHES: White | Wood Grain

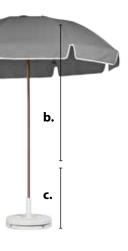
а.

PATIO PATIO BABBBELLA PULLEY LIFT

Built with the sunniest days in mind, the Fiberglass Patio Umbrella will exceed your expectations. Its ultra-durable fiberglass frame, and heavy gauge resin parts makes this traditional umbrella the ultimate choice for your commercial or residential patio.

PATIO UMBRELLA PULLEY LIFT

ITEM SHOWN: 7.5'-OCT BASE: 23-WH COLOR: Cadet Gray




DIMENSIONS OF OPEN UMBRELLA	Crank Tilt	Manual Lift
Width Of Canopy	7.5′	7.5′
a. Overall Height	93″	92″
b. Center Pole Length (No Bottom Pole)	61″	55″
c. Bottom Pole Length	37″	37″
Pole Diameter	Top 1.5″ Bot. 1.5″	Top 1.5" Bot. 1.5"

FRAME TYPES AVAILABLE:

- · Manual Lift / No Tilt
- Manual Lift / Tilt
- · Crank Lift / Tilt

STYLES AVAILABLE:

01 With Valance / No Vent **02** With Valance / With Vent **03** No Valance / With Vent



PATIO UMBRELLA PULLEY LIFT





FINISHES: White | Steel

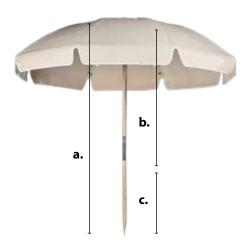
BEACH IIMRRFI

Built with the sunniest days in mind, the Beach Umbrella will exceed your expectations. Its ultra-durable fiberglass frame, or heavy-duty steel frame, makes this traditional umbrella the ultimate choice for your commercial needs.

ITEM SHOWN: 7.5'-OCT BASE: 23-WH **COLOR:** Linen



BEACH UMBRELLA



DIMENSIONS OF OPEN UMBRELLA	Octagon Fiberglass Ash Wood Pole	Octagon Steel Frame Ash Wood Pole
a. Overall Height	92″	92″
b. Center Pole Length (No Bottom Pole)	55″	55″
c. Bottom Pole Length (Pointed Bottom Pole)	42″	42″
Pole Thickness	SOLID	SOLID
Pole Diameter	Top 1.3″ Bot. 1.3″	Top 1.3" Bot. 1.3"
Umbrella Weight	15 lbs.	18 lbs.

KEY FEATURES:

DETAILS:

- 9 oz. Marine Grade Acrylic Fabric
- Reinforced Pockets (Fiberglass Frame)
- Solid Ash Wood Pole
- 1.3" Diameter Center Post

- Pointed Bottom Pole
- Two Piece Pole
- Fiberglass Frame
- Steel Frame



BEACH UMBRELLA

SHADE STRUCTURES





FINISHES: Silver Mist

CANTILEVER **ECLIPSE**

This elegant and modern cantilever umbrella is the ultimate choice for outdoor living and entertaining in both residential and commercial environments. It combines style with strength, size and durability. With its multiple tilt settings and 360 degree rotation, this umbrella provides complete shade flexibility.



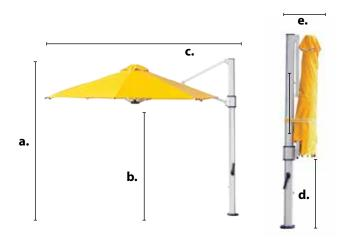


CANTILEVER ECLIPSE

302.249.1958

 \square

 $\overline{}$



DIMENSIONS OF OPEN UMBRELLA	Octagon	Square
Width Of Canopy	13′	10' x 10'
a. Overall Height	93″	92″
b. Canopy to Ground Clearance	61″	55″
c. Distance from Rear of Mast to Canopy	37″	37″

DIMENSIONS OF CLOSED UMBRELLA

d. Canopy to Ground Clearance	25″	31
e. Distance from Rear of Mast to Canopy	13″	11″

KEY FEATURES:

- 9 oz. Marine Grade Acrylic Fabric
- Marine Grade Corrosion Resistant Aluminum Frame
- Full 360° Rotation
- Multiple Mounting Options Available

Smooth & Easy Crank Lift

DETAILS:

- Extruded Aluminum Mast
- Commercial Tilt Locking



CANTILEVER ECLIPSE



FINISHES: Silver Mist

NOVA GIAN **CENTERPOST**

The Nova offers maximum shade for any commercial setting. Its 9oz. marine grade acrylic canopy is supported by reinforced extruded aluminum ribs that connect to an impressive 4" mast. Every detail of this premium center post umbrella ensures that the Nova will withstand even the harshest conditions.

ITEM SHOWN: 16'-OCT

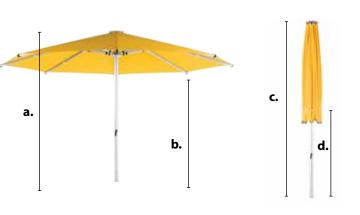
Hobelt

COLOR: Sunflower Yellow

NOVA GIANT CENTERPOST

 \square

 $\langle \rangle$



DIMENSIONS OF OPEN UMBRELLA	Octagon	Square
Width Of Canopy	16'	13'x 13'
a. Overall Height	120″	120″
b. Canopy to Ground Clearance	80″	82″
		16' Diagonal
DIMENSIONS OF CLOSED UMBRELLA		
c. Overall Height	172″	172″
d. Canopy to Ground Clearance	72″	48″

KEY FEATURES:

- 9 oz. Marine Grade Acrylic Fabric
- Aluminum Reinforced Ribs Frame
- 50 MPH Wind Rating
- Multiple Mounting Options Available

DETAILS:

- 4" Diameter Mast (6 Internal Strength Channels)
- Woven Nylon Canopy Reinforcement
- Telescoping Crank Lift



NOVA GIANT CENTERPOST

BASES + MOUNTS



100A-SR

UMBRELLA BASES
Premium Aluminum Shell Base With Wheels

Description	24" Round Powder Coated With Wheels
Details	1.5" Stem / 2"Diameter Stem Available
Style/Function	Table Use/Free-Standing
Finish	Silver
Weight	100 lbs.
Notes	Specify stem height - 8" or 12"



24G, 30G, 36G, 40G

GALVANIZED STEEL UMBRELLA BASES Steel Plate (Stackable 3 Max)

Description	24" 30" 36" 40" Round Galvanized Steel Plate
Details	1.5″ Stem / 2″Diameter Stem Available
Style/Function	Table Use (24G, 30G) / Free-Standing
Finish	Silver Galvanized Steel
Weight	70 lbs., 100 lbs., 150 lbs., 185 lbs.
Notes	Specify stem height - 8" or 18"

BASES + MOUNTS







	50C		23	
UMBRELLA BASES Concrete Filled Resin			UMBRELLA BASES Concrete Filled Resin	
Description	16" Round Resin Coated/Concrete	Description	20" Round Resin Coated/Concrete	
Details	1.5" Diameter Pole Support	Details	1.5" Stem / 2"Diameter Stem Available	
Style/Function	Table Use	Style/Function	Table Use/Free-Standing	
Finish	Black, White, or Bronze	Finish	White, Black, or Bronze	
Weight	50 lbs.	Weight	70lbs.	
Notes	Does not support a free-standing umbrella	Notes	Removable 35lbs. ring (2 piece ba	

BASES + MOUNTS





50S	
UMBRELLA BASES Steel Plate	
Description	20" Round Powder Coated /Steel Plate
Details	1.5" Diameter Stem
Style/Function	Table Use
Finish	White, Black, or Bronze
Weight	50lbs.

UMBRELLA BASE Steel Plate W/ Wheel		
Description	24" Square Steel Plate/Wheels	
Details	1.5″ Diameter Stem (Remove insert for 2″)	
Style/Function	Free-Standing	
Finish	White, Black, or Bronze	
Weight	75lbs.	

BASES + MOUNTS





550NGU		
UMBRELLA BASES + MOUNTS Eclipse Nova		
Description	44" Square Galvanized Steel Base	
Details	Holds 8 Pavers (50lbs Each)	
Style/Function	Free-Standing	
Finish	Silver	
Weight	550 lbs.	
Notes	Smooth coated aluminum top	



IN-GROUND MOUNT

UMBRELLA BASES + MOUNTS
Eclipse | NovaDescriptionIn-Ground MountDetailsARU/NGU/ECU Free-StandingStyle/FunctionFree-StandingFinishSilver Galvanized SteelWeight22 lbs.NotesSpigot is installed under soil
or concrete

BASES + MOUNTS



CAMLOCK

SPECIALTY UMBRELLA MOUNTS Surface Mounting

Description	Deck Mounted Stem
Details	1.5" Stem / 2"Diameter Stem Available
Style/Function	Free-Standing
Finish	Silver
Weight	10 lbs.
Notes	Deck Plate installed on concrete or wood deck



BAZOOKA

SPECIALTY UMBRELLA MOUNTS In-Ground Mounting		
Description	In-Ground Mount	
Details	1.5" Stem / 2"Diameter Stem Available	
Style/Function	Free-Standing	
Finish	Silver	
Weight	12 lbs.	
Notes	Spigot is installed under soil or concrete	

BASES + MOUNTS

FURNITURE





WOODEN BEACH CHAIR

The commercial grade Wooden Beach Chair provides hand-crafted quality that you can't find just anywhere. Featuring rustproof stainless steel hinges and rivets, and Canadian oak frame designed to withstand the elements. Made with 9oz. marine-grade fabric.





WOODEN BEACH CHAIR



SPECIFICATIONS	
a. Overall Length	71″ (With Footrest)
b. Seat Height	13″
c. Seat Width	18.5″
Weight	25 lbs.

KEY FEATURES:

DETAILS:

- 9 oz. Marine Grade Acrylic Fabric
- Stainless Steel Fittings
- With or Without Footrest

Spar Varnished Oak Wood



WOODEN BEACH CHAIR



COUNTRY CLUB SLING

The Country Club Sling collection has 1" round arms and is stackable. All sling furniture is double stitched for increased durability for residential and commercial settings. This piece features nylon glides.

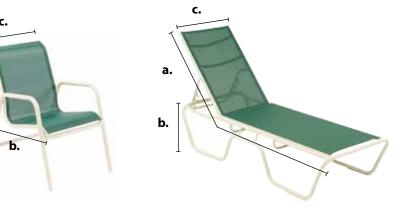


a.

Ke

COUNTRY CLUB SLING

302.249.1958



DINING CHAIR	
a. Overall Height	35″
b. Seat Depth	27″
c. Seat Width	23″
CHAISE LOUNGE	
a. Overall Length	79″

SPECIFICATIONS

b. Seat Height

c. Seat Width

KEY FEATURES:

Stackable

- Double stitched for increased durability
- Wide variety of frame finishes and slings
- Nylon glides

DETAILS:

1" Round Arms



14″

27″

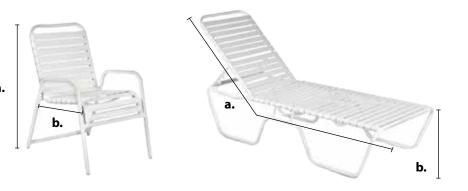
COUNTRY CLUB SLING



COUNTRY CLUB Strap

Country Club strap furniture has 1" round extrusions and 2" wide vinyl. It is also double wrapped for ensured strength and durability. It is also specially treated for fade resistance and comes in a variety of colors. Making it the perfect choice for both commercial and residential environments.





KE • •

COUNTRY CLUB STRAP

302.249.1958

SPECIFICATIONS		
DINING CHAIR		
a. Seat Height	17″	
b. Seat Depth	27″	
Weight	8 lbs.	
CHAISE LOUNGE		
a. Overall Length	76″	
b. Seat Height	14.5″	
Weight	18 lbs.	

KEY FEATURES:

DETAILS:

- Fully Stacking
- 1" Diameter Aluminum Tubing
- Reinforced with Body Braces

- 4 Aluminum Skid Plates
- No "Finger Pinch" Protection
- Wide variety of strap colors and finishes



COUNTRY CLUB STRAP



FIBERGLASS TOP TABLE

The Fiberglass Top Tables are made with solid fiberglass tops and 1" diameter aluminum tubing. The solid design makes them perfectly suited for both commerical and residential structures.

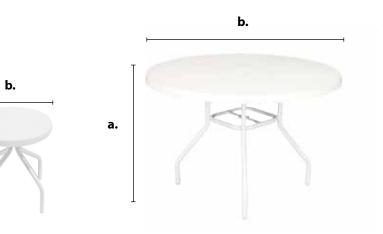




a.

FIBERGLASS TOP TABLE

302.249.1958



SÞ	FCI	EI <i>C</i>	° A 1	10	NS	
	ECI	FI(9A1	10	NS	

TOP TABLE	42″	
a. Overall Height	28″	
b. Table Top Diameter	42″	
Weight	20 lbs.	
SIDE TABLE		
SIDE TABLE a. Overall Height	19″	
	19″ 18″	



FIBERGLASS TOP TABLE




BEACH CABANA



The Beach Cabana is made with 5/8" diameter solid aluminum and stainless steel parts. The structure provides adequate shade as well as protection from the wind. Featuring 9oz. Marine Grade Fabric.

BEACH CABANA



SPECIFICATIONS		
a. Cabana Height	59″	
b. Cabana Width	87″	
c. Cabana Depth	65″	
Weight	25 lbs.	

KEY FEATURES:

a.

5/8" Diameter Solid Aluminum

- **DETAILS**:
- Stainless Steel Parts



BEACH CABANA



POOL CABANA

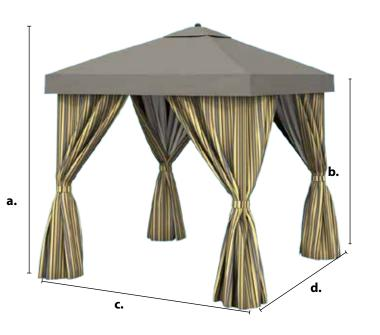
The Pool Cabana is made with a one-piece 2 3/8" diameter solid aluminum frame. The structure provides adequate shade as well as protection from the wind. Featuring 9oz. Marine Grade Fabric.



KE

POOL CABANA

302.249.1958




SPECIFICATIONS

a. Overall Height	115″	
b. Clearance Height	84″	
c. Width	120″	
d. Depth	120″	
Weight	144 lbs.	

KEY FEATURES:

Aluminum one-piece frame

- DETAILS:
- 2 3/8" Diameter Pole



POOL CABANA







302.249.1958



SWATCHES

LAYTON'S UMBRELLAS

SARSSAR.

1

1

1 5400

SEL TRUCK

laytonsumbrellas.com laytonsumbrellas@outlook.com 302.249.1958